

















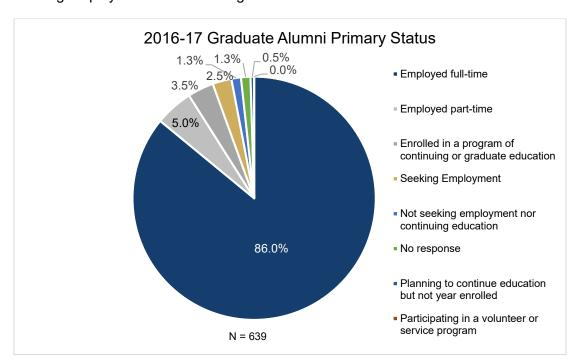




Pennsylvania's State System of Higher Education: 2016-17 Graduate Alumni Survey

The 2016-17 Graduate Alumni Survey was administered to 4,808 graduate degree recipients during the spring of 2018 with the goal of capturing overall satisfaction, employment-search experience, post-graduation employment and/or continuing education, and the importance of various skills acquired while a graduate student.

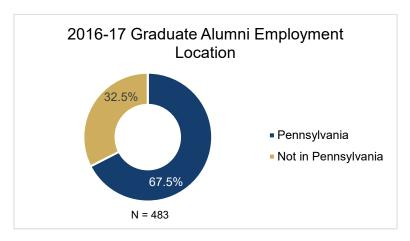
A total of 639 graduate alumni responded to the survey for an overall response rate of 13.3%. Of those 639 graduate alumni, over 85% were employed full-time, while an additional 3% were enrolled in a program of continuing or graduate education. Less than 3% were seeking employment and less than 2% were neither seeking employment nor continuing their education.



13.3% Response Rate

A total of 639 alumni responded to the 2016-17 Graduate Alumni Survey

Of those graduate alumni who were employed and provided employment information, 67% were employed in Pennsylvania.



67.5% employed in PA

Of those graduate alumni who provided a location of employment, most are employed in PA

PENNSYLVANIA'S STATE SYSTEM OF HIGHER EDUCATION















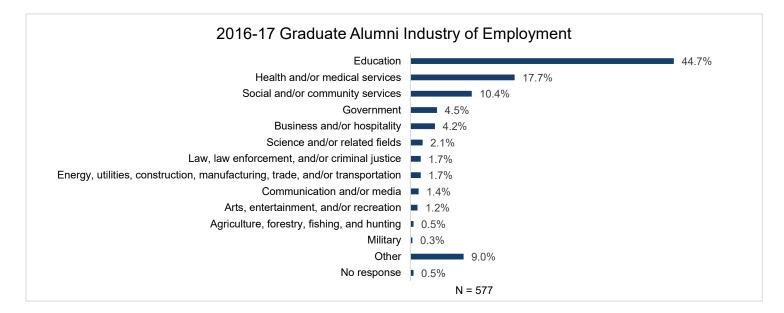




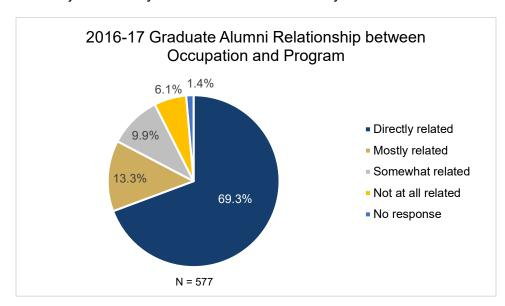




The education industry, health and/or medical services industry, and social and/or community services industry employed over 72% of graduate alumni. The arts, entertainment, and/or recreation industry; agriculture, forestry, fishing, and hunting industry, and military employed the least number of graduate alumni.



About 6% of employed graduate alumni said their occupation is unrelated to their program/area of study, while over 69% said their job is directly related to their area of study.



PENNSYLVANIA'S STATE SYSTEM OF HIGHER















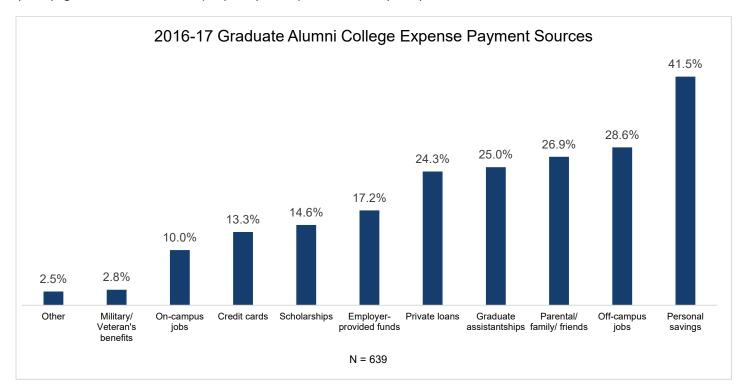




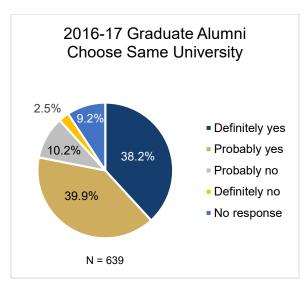


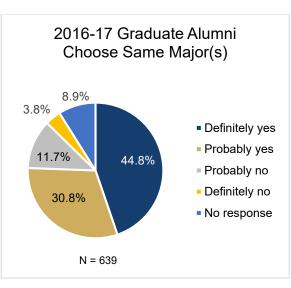


The top five sources for graduate alumni to cover their college expenses excluding Federal and/or State financial aid were from personal savings (41%), off-campus jobs (29%), parental/family/friends contributions (27%), graduate assistantships (25%), and private loans (24%).



Overall, 78% of graduate alumni said they would choose the same university again if they had to do it over, while 76% would choose the same major(s).





78.1% would choose same University If they had to do it over again, while 75.6% would choose the same

major